# How do I Vote



Overseas Indian Electors



Systematic Voters' Education & Electoral Participation (SVEEP)

Election Commission of India

## Who can be an Overseas Elector?



is a citizen of India, absent from the country owing to employment, education etc.



has not acquired citizenship of any other country and is otherwise eligible to be registered as a voter in the address mentioned in the passport.



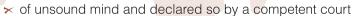
has attained the age of 18 years on the qualifying date i.e. 1st of January of the year of revision of electoral roll.

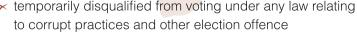


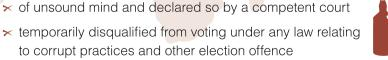
is not disqualified to be enrolled as an elector.



### Disqualified to be enrolled as an elector if









# Greater Participation for a Stronger Democracy

# **Getting Started: Registration in the Electoral Roll**



Find out the name of your Constituency and Part in the district/state of residence at www.eci.nic.in

### **Fill Enrolment Form**



Fill **Form 6A** online at **www.nvsp.in** and upload the requisite proofs.







Alternatively download **Form 6A** from ECI website **www.eci.nic.in**. Fill **Form 6A** in 2 copies and send to Electoral Registration officer ERO. The list of EROs of various constituencies are available on **www.eci.nic.in** 

Forms are also available free of cost in Indian Missions.

## **Documents Required**



One recent passport size coloured photograph affixed in **Form 6A**.



Self-attested photocopies of the relevant pages of the passport containing photograph, address in India and all other details



The page of passport containing the valid visa endorsement



The photocopy of each of the documents referred to above, should be duly self-attested.

### Form can be Submitted Online, in Person or by Post

You can fill the form in person with the Electoral Registration Officer / Assistant ERO of the constituency. If application is submitted in person before the ERO, the original passport should be produced for verification.



Instructions regarding enrolment have been posted on the ECI website **www.eci.nic.in** 



## **What Happens after the Form Submission: the Verification Process**



Booth Level
Officer will
visit the home
address
mentioned in
your passport
and enquire to
verify the copies
of documents.



In cases where no relative is available or willing to give declaration for verification of documents, the documents will be sent for verification to the concerned Indian Mission.



Decision of the Electoral registration Officer (ERO) will be communicated to you by post and SMS on the address and mobile number given in **Form 6A**. Electoral rolls are also available on the website of the Chief Electoral Officer.



Names of overseas electors are included in a separate section for "Overseas Electors" which is the last section of the roll of each polling station area.



You can use **Form 8** for making any correction in electoral roll.

# Greater Participation for a Stronger Democracy

# **How to Cast your Valuable Vote**



An overseas elector is not issued an **EPIC (Elector Photo Identity Card)** & you will be allowed to vote in person at the polling station on production of your original passport.

However, provision for alternative options for voting for Overseas Indian electors is under consideration.

### **HOW TO VOTE?**



Mobile phones, camera or any other gadget is not allowed inside a polling booth.



First polling official will check your name on voter list and check your passport.



Second polling official will ink your finger, give you a chit and take your signature on a register.



You will have to deposit the chit at the third polling official and show your inked finger and then proceed to the polling booth.



Record your vote by pressing the button beside the symbol of the candidate of your choice on the Electronic Voting Machine; you will hear a beep sound.



You can press NOTA, None of the Above, if you don't like any candidate, it's the last button on the EVM.



# **Keeping in Mind: Points to Remember**





No person can be enrolled in more than one electoral roll i.e. when you enrol as a overseas voter you have to submit a declaration – that you are not already enrolled as a general voter.





If you are registered as a general voter, you should surrender your EPIC when you submit **Form 6A** for registration as Overseas voter.





When you
return to India
you can register as
general voter at your place
of ordinary residence and
get your enrolment as
overseas elector
deleted.



So get enrolled today to vote in the next election!

দৃঢ়তৰ গণতন্ত্ৰৰ বাবে বৃহত্তৰ অংশগ্ৰহণ

ശക്തമായ ജനാധിപത്യത്തിന് വർദ്ധിച്ച ജനപങ്കാളിത്തം

મજબૂત લોકશાહી - સૌની ભાગીદારી

मजगुत लोकतंत्र मे सभक सहभागिता

ವಿಕಾಣಿಸಿಭ್ಯಂ

సునమైన

ధృడమైన (పజాస్వామ్యానికి

中

मस्यु ३

गोरत्रों सूबूं खूंथायिन थाखाय गोवां बाहागो लानाय

ସୁଦୃଢ ଗଣତନ୍ତ୍ର ପାଇଁ ଅଧିକ ଯୋଗଦାନ

बळीश्ट लोकशाये खातीर चडांत चड वांटेकार जायात

मजबूत प्रजातन्त्रका लागी ब्यापक सहभागिता

केटेच राज आरी लगित सेन-रा भाग हटाउ

हवाउ ीर

ওইনবা মীযামনা অংশ্বো শারুক ୨ବାଡଞ୍ଜ মশাঙ্গল কৰবা

(소)

**Greater Participation for a Stronger Democracy** 

मजबूत लोकतंत्र, सबकी भागीदारी

வலுவான ஜனநாயகத்திற்கு பெருமளவில் பங்கேற்றல்

শক্তিশালী গণতন্ত্রের জন্য অধিকতর অংশগ্রহণ

मज़बूत लोकशाहीअ लाइ आला हिस्सेदारी

ಸುಭದ್ರ ಪ್ರಜಾಪ್ರಭುತ್ವಕ್ಕಾಗಿ ಸರ್ವರ ಪಾಲ್ಗೊಳ್ಳುವಿಕೆ.

Mipui Sawrkar chak chak zawk siam turin mipuite i tel theuh ang u

Founded in 1950, the **Election** Commission of India conducts the entire process of elections to the office of the President. Vice President. Parliament and the State Assemblies. In the performance of its functions ECI not only prepares, maintains and periodically updates the Electoral Rolls, supervises the nominations of candidates, registers political parties, monitors the election campaigns and funding of candidates, but also ensures active and aware electoral participation of the second largest population in the world through its SVEEP programme.

The Constitution of India grants its every eligible citizen. regardless of gender, religion, caste. education, socio economic status or location - a right to vote and every vote has the same value. Hence, it becomes imperative for all citizens to actively partake in the electoral process, ensuring many other rights by utilizing the right to vote.

**Systematic Voters' Education and Electoral Participation (SVEEP)** is a programme to
educate citizens and voters about the electoral
process and to enhance people's participation
in the processes. SVEEP is based on a threepronged strategy of

**INFORMATION**- To meet any gaps in information about the What, Where, When and How of registration and voting process

**MOTIVATION-** To plug the gaps in motivation among people, catering to the Why posed by the people

**FACILITATION**- To facilitate the citizens by making their electoral participation, easier, convenient and friendly.

### **Contact Us: Help at Hand**

Download requisite forms at www.eci.nic.in and find all the information you need at www.nvsp.in Also get updates, participate in exciting online competitions and win exclusive ECI merchandise on SVEEP Portal at www.ecisveep.nic.in



### Systematic Voters' Education and Electoral Participation (SVEEP)

Election Commission of India Nirvachan Sadan, Ashoka Road New Delhi- 110001

Phone: 011-23717391-98 Ext: 283, 314, 436